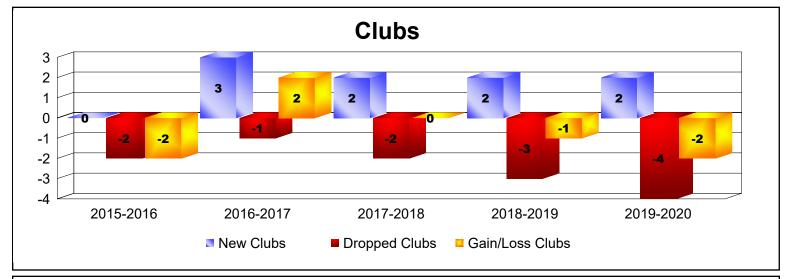
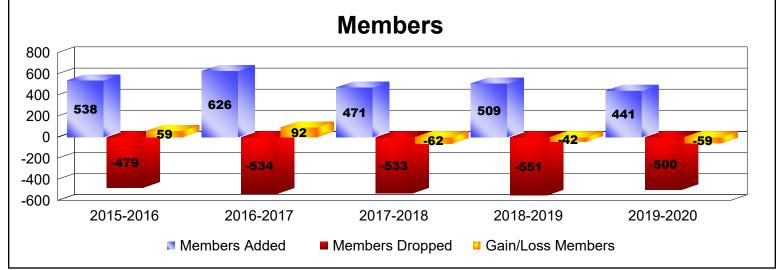
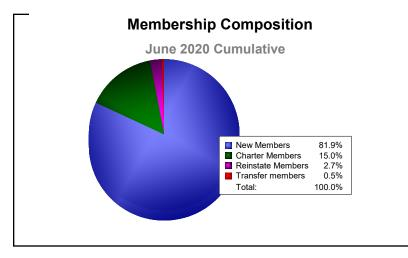
District 354 F

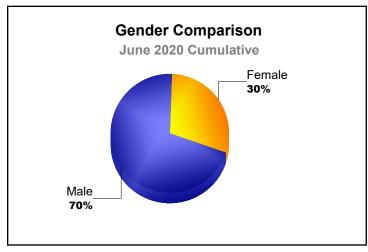
As of June 2020 Cumulative

Year	New Clubs	Dropped Clubs	Gain/ Loss Clubs	New Members	Charter Members	Reinstate Members	Transfer Members	Total Member Added	Total Members Dropped	Gain/ Loss Members
2015-2016	0	-2	-2	499	8	18	13	538	-479	59
2016-2017	3	-1	2	531	75	14	6	626	-534	92
2017-2018	2	-2	0	368	57	38	8	471	-533	-62
2018-2019	2	-3	-1	444	48	14	3	509	-551	-42
2019-2020	2	-4	-2	361	66	12	2	441	-500	-59
Average	2	-2	-1	441	51	19	6	517	-519	-2









MBR0065 Page 1 of 1 7/7/2020 3:43:57AM